

# **Cam Action Overhead Closer**

## Introduction

Briton 2300 Series is a precision manufactured cam-action, slide channel door closer, in a compact, surface fixed unit. It provides exceptional ease of use by reducing the resistance encountered when opening the door allowing, in particular, children and the elderly to overcome the closing power without any problems.

#### Features & Functions

- Adjustable power size EN 2-4
- Certified in door mount push/ pull and transom mount push/pull applications
- High efficiency cam action technology provides reliable closing for fire door applications and easy operation for accessibility meeting BS8300 requirements for use on accessible routes
- Adjustable closing speed and FAST Power Adjust dial feature allows easy power adjustment to suit door conditions
- Certified built-in adjustable backcheck to prevent damage to the door and frame
- In-built temperature compensation ensures reliable performance without the need for seasonal adjustment
- Unique self-adhesive 'Accufit' installation template, together with easy-to-read instructions assist quick, simple and accurate installation
- Radiused slide in cover and spindle cap conceals main door closer fixing and adjustment screws
- Softline cover option secured by simple spring-clips for quick installation with no visible fixings
- Optional hold-open track (not to be used on fire doors)

2300 Series



Force Profile (at size EN 3)

2320 with standard trimplate in SES finish

Closers are available with slide in trimplate or with all-over Softline cover in stainless steel. Mounting options include door and transom mounting on push or pull side of the door. See overleaf for details.



#### Certification

UKCA Marked to EN 1154 (1121-CPR-UK-AD7605)

CE Marked to EN 1154 (2812-CPR-AD5118)

Certifire Approved (CF5291)

Fire tested to EN 1634-1 for use on fire doors up to 2hr timber

Environmental Product Declaration in accordance with ISO 14025 & EN 15804

DoP available at www.britondops.co.uk



Allegion (UK) Limited 35 Rocky Lane, Aston, Birmingham B6 5RQ T: +44 (0) 330 8080 617

E: contactuk@allegion.com

ALLEGION

,



**DOOR CONTROLS** 

# **Cam Action Overhead Closer Briton 2300 Series**

Product features	Product references		
	2320B.T	2321B.T	
Pull side door mount and Push side transom mount	•		
Push side door mount and Pull side transom mount		•	
Variable closing power EN size	2 - 4	2 - 4	
Door limits (width/weight)	1100mm/80kg	1100mm/80kg	
Accufit template			
Maximum opening angle (door or transom mount)	180°	180°	
Closing speed & latch action adjustment	•		
Adjustable backcheck	•		
Adjustable delayed action			
In-built temperature compensation			
Mechanical hold-open			
Matching channel, arm & cover finish			
All over metal cover			
Finishes available	SES, SSS	SES, SSS	
Warranty period	10yrs	10yrs	
UKCA & CE Classification (pull side door & transom mount)	4 8 2-4 1 1 3		
UKCA & CE Classification (push side door & transom mount)	3 8 2-4 1 1 3		

Accessories & Parts				
2300.AP	Arm pack			
2300.CPS	Softline cover pack			
2300.F.PLT	Fixing plate			
2300.FPCT	Fixing pack closer and track arm			
2300.FPT	Fixing pack track arm only			
2320.HP	Hold-open conversion pack			
2320.NS	Nylon track slider			
2320.RI	Rubber inserts			
2327.CS	2300 & 2700 Series cam			
	action cushion stop			
1502097	Mounting fixing plate			

Standard Available as an option/variant



2320 with trimplate - door mounted push side



2320 with softline cover - transom mounted pull side

## Finishes

All finish variants are supplied with matching arm and slide track.



SSS Satin stainless steel

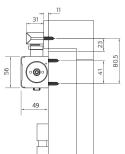




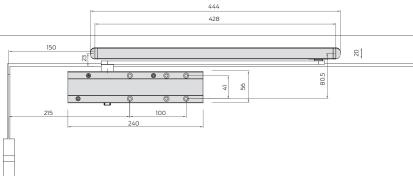
DOOR CONTROLS

# **Cam Action Overhead Closer**

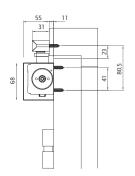
All dimensions are in mm

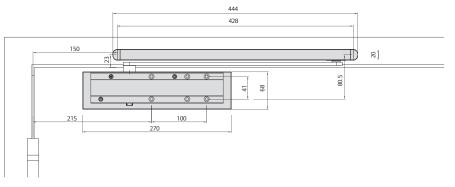






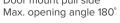
Door mount - Pull side (trimplate version)

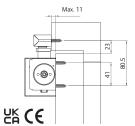




Door mount - Pull side (Softline cover version)

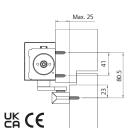
2320B.T Door mount pull side





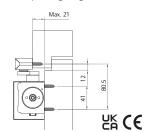


**2320B.T** Transom mount push side Max. opening angle 120°





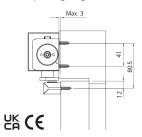
**2321B.T** Door mount push side Max. opening angle 120°





**2321B.T** Transom mount pull side Max. opening angle 180°

2300 Series







Allegion (UK) Limited 35 Rocky Lane, Aston, Birmingham B6 5RQ T: +44 (0) 330 8080 617

E: contactuk@allegion.com

ALLEGION"

# **Briton**

## **General Maintenance**

# 2300 Series

## Door controls

Allegion has identified that many problems associated with overhead door closers can be attributed directly to errors in installation rather than problems with the door closer itself. If the door is not closing properly into the frame you should first disconnect the door closer (disconnect the arm(s)) and determine that there is not an underlying problem with the door, frame or any smoke /draft seals that might be fitted.

## **PLEASE NOTE:**

The power of the door closer should not be used to overcome problems associated with the door or other items of hardware fitted to it. Under no circumstances should the closer body be dismantled.

## Types of maintenance

Much of the routine maintenance recommended consists of a combination of visual and mechanical checks, cleaning and lubrication. Look out for the icons opposite which provide a 'quick glance' reminder of the maintenance required.

## Visual checks

Primarily making a visual check on the product and surrounding door/frame looking for wear, damage, and general condition.

## **Functional checks**

Consists of checking that the product operates properly ensuring the door can fully close without any binding or undue force required. Check that any seals or weatherstripping do not inhibit correct operation of the door

#### **Check fixings**

Fixings need to be checked regularly and tightened when necessary. Check that no projection of fixings prevents the door from swinging freely.

## Lubricating

Some products will benefit from periodic lubrication using a light machine oil or as instructed.

#### Cleaning

Build up of grease, dust and harmful chemicals (e.g from floor cleaning) should be removed to prevent corrosion and maintain the product finish.





Allegion (UK) Limited 35 Rocky Lane, Aston, Birmingham B6 5RQ T: +44 (0) 330 8080 617

E: <u>contactuk@allegion.com</u>









# **Closer Maintenance**

#### WEEKLY

Release the door from the fully open position and ensure that it closes fully into the frame. Ensure the latch (if fitted) engages fully into the strike plate. Repeat the process a few times from different angles of opening to ensure the door closes consistently each time.

Check and adjust the closing and latching speeds if necessary.

Check the backcheck comes into operation at the desired angle and readjust if necessary.

Check that the door or hardware does not come into contact with the door frame or the surrounding structure.

#### **QUARTERLY**

The fixings of the closer body and the slide track are subject to stress and should be checked carefully to make sure they are tight.

Periodically apply a little light machine oil to the moving joints of the arm and slide track.

Check any fire and smoke seals to ensure they do not foul the action of the door.

Check for any loss of fluid from the door closer body which would indicate a failing device.

Clean the closer body, arms and track if necessary following the guidance on "Care of Finishes" on page 16 of the 'Service & Maintenance Guide'.

## FIRE DOOR APPLICATIONS

When installed as part of a fire precaution system the door closing mechanism, including the door selector if used on a double door arrangement, should be checked in accordance with standing periodic fire testing procedures.

Routinely check that all fixings of the closer body and track are tight.

Routine care of finishes as necessary.













